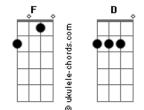
Elliott Smith - Waltz 2 X0

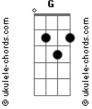
Tom: D F I'm tired Waltz #2 (XO) Verse 3: Tune down one step С Chords used: Looking out on the substitute scene F . D7 G x02210 Still going strong Am: x32010 C: Dm Am XO mom F: xx3211 D7: 2x0212 E7 B 320003 It's okay its alright nothing's wrong G: Bm: x24432 C Am Dm: xx0231 Tell mr. Man with impossible plans F : . 1x3213 F D7 G x20003 To just leave me alone G F7: 020100 Dm Am In the place where i make no mistakes B: x24400 Intro: Am (4 bars) B E7 In the place where i have what it takes Plav this two times: Repeat chorus 3 times and play chorus chords once, ending on C Am C F C F C G С Transcribed by chadwick and scott When you get to the last C the second time through, this is Waltz #2 (XO) played: First of all let it be said that this tab is probably more representative of some of Elliott's live versions than the album Verse 1: version...said! Also a big thanks to Scott and Chadwick for getting me С started. Am First the mic then a half cigarette D7 G Alternate tuning: tune b-string to c and down half a step Singing cathy's clown Intro: Am (x02200) (4 bars) Dm Δm That's the man she's married to now Play this two times: E7 That's the girl that he takes around town Am She appears composed so she is i suppose then D7 G Who can really tell Dm Am She shows no emotion at all Verse 1: I play the Am and C chords by plucking Am with root a then e, R F7 Stares into space like a dead china doll and C with root C then G...kinda country style! Chorus: С F С F С G Am Am Δm I'm never gonna know you now, but i'm gonna love you anyhow First the mic then a half cigarette Repeat intro (as it's played the second time through) D7 (2x0202) G (3x0023) Fret the root w/thumb on these 3 Singing cathy's clown Verse 2: C Am Now she's done and they're calling someone Dm (xx0221) D7 G That's the man she's married to now Such a familiar name **B?** (x2x200)Dm Am F7 I'm so glad that my memory's remote That's the girl that he takes around town В E7 Cos i'm doing just fine hour to hour note to note Am C C She appears composed so she is i suppose Am Here it is the revenge to the tune D7 G D7 G Who can really tell You're no Am good Dm Dm She shows no emotion at all Am E7 You're no good, you're no good, you're no good R? E7 Stares into space like a dead china doll R Can't you tell that it's well understood Chorus: Either play the intro twice or the chords once and Repeat chorus then the Intro: once...i actually favour playing the intro twice! If F С G Am you care! :) I'm here today and expected to stay on and on and on С F С F С Am G Am Dm I'm never gonna know you now, but i'm gonna love you anyhow I'm tired

Oferecimento Lojalele.com.br

Verse 2: B? С In the place where i have what it takes Am Now she's done and they're calling someone F D7 G Repeat chorus 3 times and play chorus chords once, ending on C Such a familiar name Dm Am Have fun with it! I'm so glad that my memory's remote B? E7 Waltz #2 (XO) B? E7 B? E7 Cos i'm doing just fine hour to hour note to note Am C Tune down one tone (chords shown as played) Here it is the revenge to the tune F D7 G Unusual chords used: You're no good Dm С Am You're no good, you're no good, you're no good E7 D E7 (no 3rd) В E7 x22430 Can't you tell that it's well understood Fmaj9 133010 Repeat chorus G Intro: || Am Dm F C G Am || Am | C I'm here today and expected to stay on and on and on | G ΙĊ j C Dm I'm tired Verse: F I'm tired ||: Am Am | | G | Dm | G | Dm Verse 3: С Am E7 | E7 Looking out on the substitute scene F D7 G Chorus: Still going strong ||: Am | C Dm Am XO mom | **G** Β? E7 j C ΙĊ It's okay its alright nothing's wrong Am C Middle 8: Tell mr. Man with impossible plans F D7 G | | Dm Dm To just leave me alone Ġ | Dm Am Dm Am | Dm In the place where i make no mistakes

Acordes





"	<u>} </u>	>	
		Ę	
		io.sp	
		uoų:	
		ele-	
		ukulele-chords.com	
		1	



			ē
		•	S S
	•	•	· ukulele-chords.com
			<u> </u>
			k ul
_	 		õ

D7



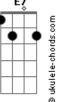



Пн



ukulele-chords.com

R







| C | F



|| | C

| D7

| C



332010

200232

1x3231

Am

| C

| C

| C

: | |

Am |

x20003

Am

_ | F

| C

| C

| |_Am

|E7

| F

E7

Am

: | |

| F

| F

| E7

| F