Pearl Jam - Daughter

Tom: G look elsewhere for the solo. Any and all corrections or augmentations Versão 1 welcome... _____ Intro: E PARTE I Received: from husc7.harvard.edu (husc7.harvard.edu [128.103.25.7])Wed, 9 Feb 1994 15:27:51 -0800 Date: Wed, 9 Feb 94 18:27:49 -0500 Subject: Daughter by Pearl Jam Alone, listless. Breakfast table in an otherwise empty room. Young girl, violence. Center of her own attention. Newsgroups: alt.guitar.tab The mother reads aloud, child tries to understand it. Subject: TAB: "Daughter" by PJ, Here it is!!! Date: 15 Nov 1993 23:26:31 GMT Tries to make her proud. Organization: University of Illinois at Urbana . . . Lines: 83 Fm7 Em Em7 Em The shades go down.... It's in her head. Em Fm7 Fm7 Fm Keywords: guitar Painted room. Can't deny there's something wrong. Alright, I finally figured it out, and I am Repete INTRO E PARTE I pretty sure this is accurate. The trick is to figure out the tuning that Don't call me daughter. Not fit to. Stone The picture kept will remind me. is using. He plays all he open strings at the very beginning, although I just messed around till I gotit. The tuning is: Don't call me daughter. Not fit to. The picture kept will remind me. (drum Don't call me... roll. please) D (Fm7 Fm Fm7 Fm Fm7 Fm G G) В G Fm7 Em Em7 Em Em7 Em С She holds the hand that holds her down. G Em7 Em She will rise above. That's with the lowest string (low E) on the bottom folks Ooh... Oh. After that, the chords just kind of fall into place: G D C C Base do Solo e final da música (Intro e Parte I) Don't me.....Daughter call Versão 2 During the verses (no pun intended), play the above figure once. - ====== then again, substituting the G chord for the Cadd9, and From: Paul D (i,e the last chord). If you listen VERY closely to the intro, Okay, I'm not sure if Daughter has been tabbed correctly here, that's tuning and what he's playing. The chorus figure is just as written all. And I've seen requests for it in the past few weeks. I above, with got the some variations (maybe) but not much. The end of the chorus tuning from an interview with Stone Gossard in a guitar mag aoes: and the tab from a guy I met at the beach. I was jamming on the boardwalk left will Don't call in Ocean re mii- ind me. City, MD and this guy came up and asked if I wanted to know me... "Daughter" and I said sure, so he showed me... Correct tuning And now here is the bridge. I'm pretty sure that this The tuning is as follows: is Your low E comes up to G. easier played with 2 guitars, one in standard tuning, along Your A goes down to the exact same G. with the Your D, G, and B strings stay the same. bass, but I, being the glutton for punishment that I am, have And your high E goes down to D. figured out a way to play it in this tunig. The little intro arpeggio is like this: Em7 Em Then the guitar comes in full force and goes on throughout the verses: But you can also just play the 2nd and 3rd strings (B and G). The outro is basically the same chords, with the same bassline, and the weirdly tuned guitar plays this trill thingy: E F I----I C string I'm no lead player ("jus' acoustic, man, jus' acoustic") so And the normal guitar plays an Em chord up high in the

Oferecimento Lojalele.com.br

12 position. Just barre the 12th fret on the top 3 strings. Or you can play the Em like this. Normal guitar, top 3 strings: ${\tt I} - - - 7 - - - \cdot {\tt I}$ I----I I----I

Also suggested:

[I-0----- 0-----0-001]

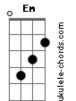
So there you have it. And if some guitar magazine posts this song this month (and I'm sure they will) I will be pissed. Ι also figured out a few other songs on this album as well as everything on the previous one. And I figured out "SEASONS" for any alternate tuning buffs out there. Mail me if you want something, go ahead use me.

Date: Sun, 23 Jul 1995 11:18:18 -0500 From: Wilson Miner

G

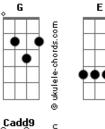
Subject: (fwd) Tab: Pearl Jam Daughter Solo Newsgroups: alt.guitar.tab Status: 0

Acordes



Daug


ø

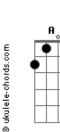


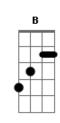
ukulele-chords.com



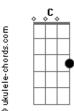
Eņ7







ukulele-chords.com



ukulele-chords.com



bend till feedback

Greets all...This being my first contribution to this site, I hope it's

correct...:)

All corrections, comments, etc.. welcome, and

invited.

Hammer-On (Pull-off) Notation: Bend Whammy Bar

Key of G: (First section easiest w/a 3rd fret 2nd position G chord...)

(Not too sure here..Vedder's singing)

(let ring)

Enjoy!

X-Status: